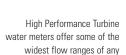
CONSTRUCTION

HIGH PERFORMANCE TURBINE METER





1-1/2", 2", 3", 4", 6", 8", and 10" SIZES:



turbine meters on the market.



HP Turbine water meters offer some of the widest flow ranges of any turbine meters on the market. All HP Turbine water meters meet or exceed the latest performance and accuracy requirements of AWWA C701 and maximum continuous flow rates may be exceeded by as much as 25% for intermittent periods.

Each HP Turbine consists of a rugged no-lead high copper alloy maincase, an AWWA Class II turbine measuring element, and a roll-sealed register.

The maincase is corrosion resistant, lightweight, and compact. Inlet and outlet connections are flanged. Strainers are available to prevent debris from entering the meter and to reduce the effects of uneven water flow due to upstream piping variations.

The Unitized Measuring Element (UME) allows for quick, easy, in-line interchangeability. Water volume is measured accurately at all flows by a specially designed assembly. The hydrodynamically balanced thrust compensated rotor relieves pressure on the thrust bearings to minimize wear and provide sustained accuracy over an extended operating life. Direct coupling of the rotor to the gear train eliminates revenue loss due to slippage during fast starts and line surges. A calibration vane allows in-field calibration of the UME to lengthen service life and to ensure accurate registration.

The roll-sealed register eliminates leaking and fogging. A magnetic drive couples the register with the measuring element.

The HP Turbine water meter is designed for applications where flow rates are consistently moderate to high.

Adaptability to all present and future systems for flexibility.

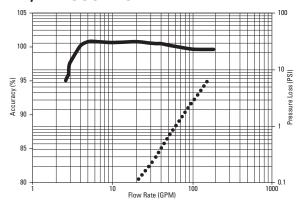
KEY FEATURES

- Roll-Sealed Register
- · Magnetic drive, low torque registration ensures accuracy
- Impact-resistant register design with flat glass for readability
- . 1:1 ratio, low flow indicator identifies leaks
- Bayonet mount allows in-line serviceability
- · Tamperproof seal pin deters theft
- · Date of manufacture, size, and model stamped on dial face
- No-Lead Maincase
 - Made from no-lead high copper alloy
 - NSF/ANSI 61, Annex G certified and Annex F compliant
 - · Compact design is lightweight and easy to handle
 - · Sturdy, durable, corrosion resistant
 - Resists internal pressure stresses and external damage
 - Residual value
- Turbine Measuring Element
 - · Excellent low flow sensitivity and wide flow ranges available at 98.5%-101.5% accuracy
 - Direct coupling of rotor to gear train prevents slippage and ensures accurate registration
 - Interchangeable measuring element allows for in-line service
 - Hydrodynamically balanced rotor
 - Reusable O-ring gasket on 3" -10" sizes

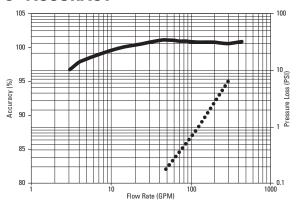
Neptune provides a limited warranty with respect to its HP Turbine water meters for performance, materials, and workmanship.

When desired, owner maintenance is easily accomplished by in-line replacement of major components.

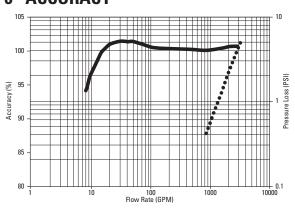
1-1/2" ACCURACY



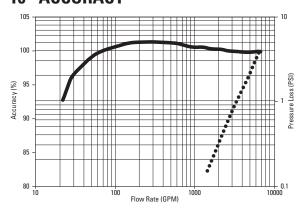
3" ACCURACY



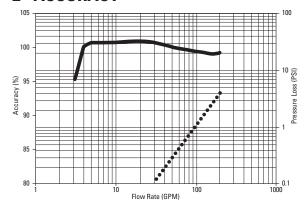
6" ACCURACY



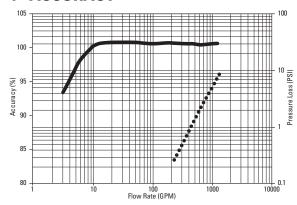
10" ACCURACY



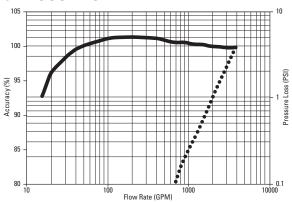
2" ACCURACY



4" ACCURACY



8" ACCURACY



Accuracy
..... Head Loss

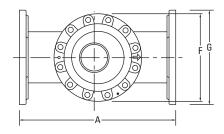
These charts show typical meter performance. Individual results may vary.

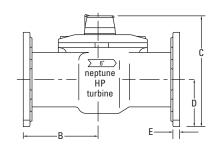
OPERATING CHARACTERISTICS

Meter	Normal Operating Range	Maximum	AWWA
Size	@100% Accuracy (±1.5%)	Intermittent Flow	Standard
11/2"	4 to 160 US gpm	200 US gpm	N/A
	0.91 to 36.3 m³/h	45.4 m³/h	
2"	4 to 200 US gpm	250 US gpm	4 to 160 US gpm
	0.91 to 45.4 m³/h	56.8 m³/h	0.91 to 36.3 m ³ /h
3"	5 to 450 US gpm	560 US gpm	8 to 350 US gpm
	1.14 to 102.2 m ³ /h	127.2 m³/h	1.8 to 79.5 m ³ /h
4"	10 to 1200 US gpm	1500 US gpm	15 to 630 US gpm
	2.27 to 272.5 m ³ /h	340.7 m³/h	3.4 to 143.0 m ³ /h
6"	20 to 2500 US gpm	3100 US gpm	30 to 1400 US gpm
	4.55 to 567.8 m ³ /h	704.1 m³/h	6.8 to 317.9 m ³ /h
8"	35 to 4000 US gpm	5000 US gpm	50 to 2400 US gpm
	7.95 to 908.5 m³/h	1135.6 m³/h	11.4 to 545 m³/h
10"	50 to 6500 US gpm	8000 US gpm	75 to 3800 US gpm
	11.36 to 1476.3 m³/h	1817 m³/h	17.0 to 863 m³/h

DIMENSIONS

Meter	Α	В	C-STD	C-ProRead™	C-E-Coder)R900i™	D	E	F	G	Weight
Size	in (mm)	in (mm)	in (mm)	in (mm)	in (mm)	in (mm)	in (mm)	in (mm)	in (mm)	lbs (kg)
1 1/2"	10 (254)	6 ¹ /2 (165)	7 1/8 (181)	7 ⁹ /16 (192)	10 ⁷ /8 (276.2)	1 3/4 (44)	3/4 (19)	4 1/2 (114)	5 ³ /8 (137)	19 (8.6)
2"	10 (254)	6 ¹ / ₂ (165)	7 5/8 (194)	8 1/16 (204.8)	11 ³ /8 (288.9)	2 1/8 (54)	¹³ / ₁₆ (21)	4 ¹ / ₂ (114)	5 ³ /8 (137)	20 (9.1)
3"	12 (305)	6 (152)	10 (254)	10 ⁷ /16 (265.1)	13 ³ /4 (349.3)	3 ³ /4 (95)	⁵ /8 (16)	6 ¹ /4 (159)	7 ¹ / ₂ (191)	40 (18.1)
4"	14 (356)	6 ¹ / ₂ (165)	10 ⁷ /8 (276)	11 ⁵ /16 (287.3)	14 ⁵ /8 (371.4)	4 1/2 (114)	3/4 (19)	8 1/8 (206)	9 (229)	52 (23.6)
6"	18 (457)	8 ⁵ /8 (219)	13 (330)	13 ⁷ / ₁₆ (341.3)	16 ³ /4 (425.5)	5 ¹ / ₂ (140)	1 (25)	10 ¹ /4 (260)	11 (279)	115 (52.2)
8"	20 (508)	9 ⁵ /8 (244)	15 ¹ / ₂ (394)	15 ¹⁵ /16 (404.8)	19 ¹ / ₄ (489)	6 ³ /4 (171)	1 ¹ /8 (29)	10 ¹ /4 (260)	13 ¹ / ₂ (343)	195 (88.4)
10"	26 (660)	12 ⁵ /8 (321)	15 ¹ / ₂ (394)	15 ¹⁵ /16 (404.8)	19 ¹ / ₄ (489)	8 (203)	1 1/4 (32)	10 1/4 (260)	16 (406)	275 (124.7)





GUARANTEED SYSTEMS COMPATIBILITY

All HP Turbine water meters are guaranteed adaptable to our ARB®V, ProRead $^{\text{M}}$ (ARB VI), E-Coder)R900 i^{M} , E-Coder $^{\text{R}}$, TRICON $^{\text{R}}$ /S, TRICON/E $^{\text{R}}$ 3, and Neptune meter reading systems without removing the meter from service.

REGISTRATION

egistration (p	er sweep hand revol	ution)	
		1 ¹ /2", 2", 3", 4"	6", 8", 10"
1,000	US Gallons		✓
1,000	Imperial Gallons		✓
100	US Gallons	✓	
100	Imperial Gallons	✓	
100	Cubic Feet		✓
10	Cubic Feet	✓	
10	Cubic Metres		✓
1	Cubic Metre	✓	
Register Capa	city (6-wheel odomet	ter)	
		1 ¹ /2", 2", 3", 4"	6", 8", 10"
1,000,000,000	US Gallons		✓
1,000,000,000	Imperial Gallons		✓
100,000,000	US Gallons	✓	
400 000 000	Imperial Gallons	✓	
100,000,000	Imperial dallons		
100,000,000	Cubic Feet		✓
		√	✓
100,000,000	Cubic Feet	✓	√ √
100,000,000	Cubic Feet Cubic Feet Cubic Metres	√ √	

PECIFICATIONS

- Application: cold water measurement of flow in one direction
- Maximum operating pressure: 175 psi (1206 kPa)
- Maximum operating temperature: 80°F
- Register: direct reading, center sweep, roll-sealed, magnetic drive with low-flow indicator
- Measuring element: AWWA Class II Turbine, hydrodynamically balanced rotor

TIONS

- Sizes: 1 1/2", 2", 3", 4", 6", 8", 10"
- Units of measure: U.S. gallons, imperial gallons, cubic feet, cubic metres
- Register Types:
 - Direct reading: Bronze box and cover (standard)
 - Remote reading systems*: ARBV, ProRead, E-Coder)R900i, E-Coder, TRICON/S, TRICON/E3
 - Reclaim
- Companion flanges:
 - 1 ½" and 2" (oval): bronze or cast iron
 - 3", 4", 6": bronze or cast iron
 - 8" and 10": cast iron
- Strainer:
 - 2"-6" NSF/ANSI 61 no-lead high copper alloy
 - 8"-10" NSF/ANSI 61 no-lead high copper alloy
- * Consult factory for meter performance specifications when fitted with ARB.

Neptune engages in ongoing research and development to improve and enhance its products. Therefore, Neptune reserves the right to change product or system specifications without notice.

INDUSTRIAL DYNAMICS CO 1-800-940-0453

