



INSERTION Adaptor for analysis

- Universal adaptor for type 8202 and 8222 ELEMENT transmitters in pure, aggressive or contaminated liquids
- Adaptation into standard piping systems or conversion of Bürkert S020 fittings into S022 fittings
- Pipe diameters from DN 06 (with reduction) up to DN 110 (plastic) or bigger (Stainless steel)

Type S022 can be combined with...







Type 8222
Resistive conductivity transmitter



Pipe and fitting



Saddle



Bürkert fittingBody (for conversion)

The adaptor is used to connect the compact analytical ELEMENT transmitters into piping systems.

Different versions of adaptors are available:

- PVC-U adaptor to stick into equal or reduced standard metric or ASTM Tee fitting
- PP adaptor to weld into equal d32 standard metric Tee fitting
- Stainless steel adaptor to weld
- PVC threaded adaptor to screw on tank or pipe
- PVC, PP, stainless steel adaptor for conversion of S020 Bürkert fitting into S022 fitting.

General data		
Pipe diameter	DN 06 (with reduction) up to DN 110 (plastic) or bigger (metal)	
Adaptor connection	Solvent, fusion, welding, threaded and to connect with screws	
Materials	PVC, PP, stainless steel - delivered with 2 gaskets, 1 FKM and EPDM	

Medium data		
Fluid temperature	See pressure-temperature chart on next page. Temperature limits may depend on the transmitter. Please refer to appropriate instruction manual or data sheet for more details.	
Fluid pressure (max.)	PN 10 (plastic) or PN16 (metal) Pressure limits may depend on the transmitter. Please refer to appropriate instruction manual or data sheet for more details.	

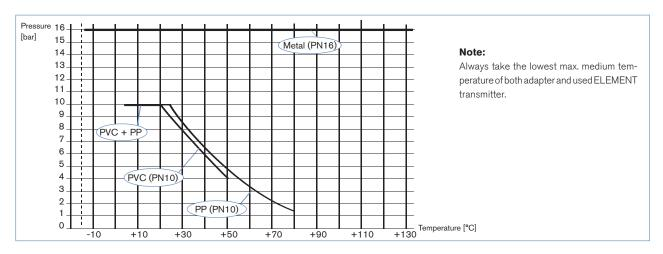
	more details.
Environment - Approvals	
Ambient temperature	Temperature limits may depend on the sensor. Please refer to appropriate instruction manual or data sheet for more details.

INDUSTRIAL DYNAMICS CO

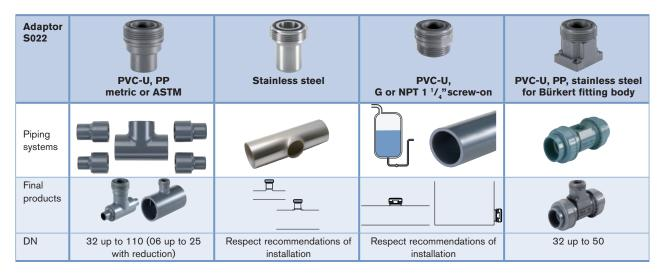
1-800-940-0453



Pressure / temperature chart

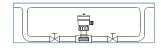


Adaptation overview

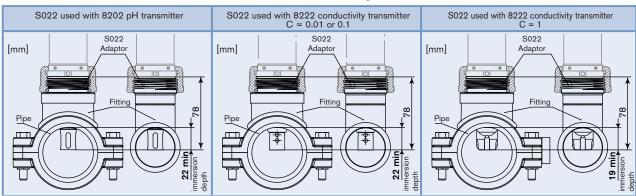


Installation and recommendations

For pH and ORP measurements, we recommend a "U"- form bypass installation to ensure that the electrode is maintained in a wet condition and enable the customer to calibrate the unit without stopping the whole process. Pressure and temperature ratings must be respected according to the selected adaptor material. Be sure that the sensor finger is completely covered with liquid. Avoid dead legs which interfere the local fluid exchange.



When mounting the adaptor into a Tee fitting, a tank or directly into a pipe, please ensure that the minimum immersion depth of the electrode from transmitter you use is respected (Refer to the under drawing).





Ordering chart and dimensions for INSERTION adaptor S022

For connection into Tee fitting or pipe

Note: Tee fitting to use for mounting the S022, shown in the opposite drawing



Description	Materials Body / Seal ¹⁾	Type of installation	Dimensions	Item no.
Metric solvent adaptor with G 1½" external threaded for ELEMENT transmitter connection	PVC-U / FKM, EPDM	To stick on d32x32 or d40x32 Tee fitting with solvent socket	G 1" 1/2 G 1" 1/2 G 24.3 Ø 32 Ø 42.2	560 705
Metric solvent adaptor with G 1½" external threaded for ELEMENT transmitter connection	PVC-U / FKM, EPDM	To stick on d50x32 up to d50-110x32 Tee fitting with solvent socket	G 1" 1/2 Ø24.3 Ø32	560 706
ASTM solvent adaptor with G 1½" external threaded for ELEMENT transmitter connection	PVC-U / FKM, EPDM	To stick on 1"x1" up to 3"x1" Tee fitting with solvent socket	G 1" 1/2 (690) (691) (707)	561 227

^{1) 1} FKM and 1 EPDM gaskets for the transmitter connection are supplied with each adaptor.

burkert

Ordering chart and dimensions for INSERTION adaptor S022 (continued)

	Description	Materials Body / Seal ¹⁾	Type of installation	Dimensions	Item no.
	Metric fusion adaptor with G 1½" external threaded for ELEMENT transmitter connection	PP / FKM, EPDM	To weld on d32x32 Tee fitting with fusion socket	G 1" 1/2 6 1" 1/2 6 24.3 6 32 6 42.2 6 47	561 229
	Metric welding adaptor Ø33.7 with G 1½" external threaded for ELEMENT transmitter connection	Stainless steel / FKM, EPDM	To weld directly on pipe	G 1" 1/2 © 24.3 Ø 33.7 Ø 44.4	561 232

^{1) 1} FKM and 1 EPDM gaskets for the transmitter connection are supplied with each adaptor.



Ordering chart and dimensions for INSERTION adaptor S022 (continued)

For connection on tank or pipe

Description	Materials Body / Seal ¹⁾	Type of installation	Dimensions	Item no.
G1 ¹ / ₄ " screw-on adaptor with G 1 ¹ / ₂ " external threaded for ELEMENT transmitter connection	PVC-U / FKM, EPDM	To screw on tank or pipe	G1" 1/2 @ @ @ @ @ @ @ @ @ @ @ @ @ @ @ @ @ @	560 707
NPT 1 ¹ / ₄ " screw-on adaptor with G 1 ¹ / ₂ " external threaded for ELEMENT transmitter connection	PVC-U / FKM, EPDM	To screw on tank or pipe	G1" 1/2 @ 9 @ 9 MPT 1" 1/4	561 228

^{1) 1} FKM and 1 EPDM gaskets for the transmitter connection are supplied with each adaptor.

Further versions on request

Materials PVC-C, PVDF with FKM or EPDM gasket

Ordering chart - accessories for adaptor S022 (has to be ordered separately)

Specifica- tions	Item no.
Stopper in stainless steel with union nut and O-ring (EPDM and FKM)	562 625
Stopper in PVC with union nut and O-ring (EPDM and FKM)	562 541



Ordering chart and dimensions for adaptor to convert S020 Tee fitting into S022

Description	Materials Body / Seal¹≀₂	Type of installation	Dimensions	Item no.
Adaptor with G 1½" external threaded for ELEMENT transmitter connection	PVC-U / FKM, EPDM	For Bürkert fitting body - DN32 or bigger	G 1" 1/2 Ø24.3 Z	560 854
Adaptor with G 1½" external threaded for ELEMENT transmitter connection	PP / FKM, EPDM	For Bürkert fitting body - DN32 or bigger	50	561 230
Adaptor with G 1½" external threaded for ELEMENT transmitter connection	Stainless steel / FKM, EPDM	For Bürkert fitting body - DN32 or bigger	G 1" 1/2 Ø24.3 40 40	561 233

- 1) 1 FKM and 1 EPDM gaskets for the transmitter connection are supplied with each adaptor.
- 2) 1 FKM and 1 EPDM gaskets for the fitting body connection are supplied with each adaptor.

INDUSTRIAL DYNAMICS CO

1-800-940-0453

In case of special application conditions, please consult for advice.

Subject to alteration.
© Christian Bürkert GmbH & Co. KG

1107/2_EU-en_00895118